Would Active Surveillance Cultures Help Control Healthcare-Related Methicillin

Resistant Staphylococcus aureus Infections?

Barry M. Farr MD, MSc University of Virginia Health System Charlottesville, VA 22908

William R. Jarvis, MD Centers for Disease Control and Prevention Atlanta, GA

Corresponding author: Dr. Farr

Running head: Active surveillance cultures and control of MRSA

Key words: active surveillance cultures, methicillin-resistant, Staphylococcus aureus, MRSA, control

In 1934, Reinhold Niebuhr penned lines that could almost serve as a mantra for healthcare epidemiology: "God give us grace to accept with serenity the things that cannot be changed, courage to change the things which should be changed and wisdom to distinguish the one from the other." In the same year, however, T.S. Eliot wrote lines that also resonate strongly and appear to many to sometimes represent a better description of what is actually happening: "Where is the wisdom we have lost in knowledge? Where is the knowledge we have lost in information?" Conflicts about what can and should be changed and the knowledge and wisdom to recognize these situations seem to be what healthcare epidemiology is all about.

In this issue, the Rhode Island Best Practice Guideline for controlling methicillinresistant *Staphylococcus aureus* (MRSA)¹ addresses the control of one of the major causes of antibiotic-resistant healthcare-associated infections in U.S. hospitals. National secular trend data since the early 1980s have shown that the prevalence of MRSA keeps increasing every year.(Figure 1) The Centers for Disease Control and Prevention (CDC) has estimated that approximately 13,300 Americans died in 1992 of healthcare-associated infections caused by antibiotic-resistant pathogens. The rates of such infections (and of deaths directly or indirectly caused by these infections) have continued to rise each year. This means that, over the past decade, approximately 130,000 to 150,000 patients have died of these infections in U.S. hospitals. It should be remembered that control of healthcare-associated antibiotic-resistant pathogens was the reason that infection control programs were created in the first place, back in

the early 1970s. This had followed two decades of steady increases in penicillin resistance (Figure 2) and the development of a consensus that finding an effective means of prevention might be preferable to seeking another cure (because infections caused by antibiotic-resistant pathogens seemed to be more deadly than those due to antibiotic- susceptible strains of the same species and because an apparent panacea like penicillin really hadn't worked for all that long). Research over the past 50 years has confirmed repeatedly that antibiotic use and patient-to-patient spread are the two most important risk factors for infections caused by antibiotic-resistant pathogens.

The Rhode Island Guideline is important because it 1) addresses one of the most important problems of our time, 2) is evidence-based, and 3) is the first example of a public health department in the United States (at the state or Federal level) publicly stating that identification of the reservoir for spread of antibiotic-resistant pathogens (i.e., colonized patients) is necessary for effective control. It also provides an important example of the kind of collaboration that is needed among clinicians, hospital epidemiologists, infection control professionals (ICPs), and local and state health department officials. Some may quibble with the designation "evidence-based," because the authors didn't cite the evidence supporting each of their recommendations. There are, nevertheless, copious data demonstrating spread of antibiotic resistant pathogens, such as MRSA, in healthcare settings²⁻¹² and showing prevention of both colonization and infections.^{2;4;5;8;9;12-32} Those who wish to criticize the Rhode Island Guideline for not citing data supporting each of its recommendations should also remember that although CDC guidelines are categorized by the level of scientific data to support the recommendations, the CDC isolation guidelines published since 1983 have not cited data supporting specific isolation precaution recommendations. For the1983 guideline there were no references³³ and in

the most recent guideline, published in 1996,³⁹ there were only 4 references for recommendations, 3 to other guidelines and one to an Occupational Safety and Health Administration publication in the Federal Register about respirator requirements. Others may ask whether the Rhode Island Guideline is really that much of an advance, because CDC guidelines as far back as 1983 recommended that patients with "epidemiologically important antibioticresistant pathogens," like MRSA, should be cared for using Contact Precautions and dedicated equipment to prevent contamination of clinicians' hands, apparel and equipment so they wouldn't carry contagion to another patient.³³

The important difference between the Rhode Island Guideline and the CDC guidelines of the past 19 years is that it recommends and emphasizes using active surveillance cultures to identify the reservoir for spread. For example, a statement on the current CDC website states that, "Standard Precautions should control the spread of MRSA in most instances," again without citing supportive data. This conflicts with a study that found a 15.6-fold lower transmission of MRSA when colonized patients were recognized and cared for wearing mask, gown and gloves than when using Standard Precautions.⁴ While publications are rare showing sustained control of MRSA without the use of active surveillance cultures, many studies have shown control using an adequate number of active surveillance cultures to identify the reservoir along with barrier precautions for patients identified as being colonized.^{2;4;5;8;9;13-32} The reason why such cultures might be important seems to be that a large majority of the reservoir for spread goes unrecognized and not isolated in hospitals not using them.¹² This proactive approach has worked at the ward, hospital, health district and even national health system level (including those in Denmark, Holland, and Finland).(Figure 3) Similar efforts are underway in Belgium and appear to be working.^{14,37}

After 50 years of observation and debate, it is likely, however, that some still won't be satisfied that we have perfect/total/enough knowledge/wisdom and will insist that it is not yet time to try this approach. The vast majority of U.S. healthcare facilities have never tried using this approach³⁸ perhaps because neither the CDC nor any national infection control organization has explicitly stated that this is necessary for control of the problem. Nevertheless, when the CDC intervened to control epidemic VRE throughout an entire health district using active surveillance cultures and contact precautions, the problem was completely controlled or significantly reduced in all 32 healthcare facilities in the district (i.e., all four hospitals and all 28 nursing homes).²⁹ A CDC press release suggested that this public health effort had provided "a role model for all health regions." That statement and the Rhode Island Guideline in this issue should be carefully considered by anyone trying like to protect patients from this growing threat. Those accustomed to the high and growing rate of MRSA infections in U.S. healthcare facilities should compare Figure 1 and Figure 3 and ask themselves if they are comfortable with our present course, because the difference in outcomes appears to be one of choice, not chance.

It is perhaps instructive to note that Oliver Wendell Holmes' seminal 1843 publication in the *New England Quarterly Journal of Medicine and Surgery* entitled "The Contagiousness of Puerperal Fever" was not a presentation of new data but rather a review of many different scientific publications on the same topic.⁴⁰ Holmes concluded his review by saying that it was time to end the half-century of debate about whether clinicians were spreading lethal infections from patient to patient. He said that this was obvious to anyone who had cared to look at the published data and that it was time to stop talking and start doing something to prevent the spread. We have now been discussing where lethal infections caused by antibiotic-resistant

pathogens are coming from for a half century; as Holmes suggested after a similarly long discussion, the time for effective action is now long overdue.

After a prominent physicist on the faculty of the University of Virginia lost his wife to a surgical MRSA infection with secondary bacteremia,⁴¹ he asked one of us to assure him that the hospital was and would continue doing "everything possible to keep this from happening to someone else's wife." It is probably obvious to the epidemiologists reading this editorial that preventive measures in just one tertiary care hospital can't and won't prevent the spread that is going on in all other surrounding facilities. The Rhode Island approach (*i.e.*, of doing this in all hospitals) is therefore much better from an epidemiological perspective and much more likely to have a positive effect.

Everyone knows that Columbus got into a boat, sailed west and changed both history and our view of the world. Those who have read accounts of that voyage also know that there were heated debates among all involved about knowledge, wisdom and what could/should be done at the time. Einstein suggested that, "imagination is more important than knowledge." This was as true for the Apollo lunar landing in July 1969 as it was for Columbus finding San Salvador in October 1492. Without the courage and imagination of John Kennedy and Christopher Columbus and of all involved, those voyages would not have occurred.

The Rhode Island Guideline seems to say that enough (high-browed) debate is enough; let's take the half century worth of data that we have and try to change the things that we should while we can. It seems to say, using the analogy to Columbus, that one must use a boat and follow the readings of a compass (*i.e.*, active surveillance cultures). By contrast, the approach used by personnel at most healthcare facilities has been merely to use a boat (*i.e.*, barrier precautions) with no compass readings to know where to go with the boat. There should thus be

little surprise that the rate of healthcare-associated infections caused by antibiotic-resistant pathogens keeps getting worse every year as our fleet floats idly about going in no particular direction and with no thought of using a compass or a rudder.

The goal of medicine is to help the patient without doing harm, but the "bottom line" now frequently seems to be about minimizing some component cost. It has been shown that one can sometimes minimize a component cost, however, and paradoxically cause total costs to the hospital to increase. The cost per capita of healthcare-associated *S. aureus* infection in Denmark is likely lower than in the United States, because MRSA infections, which are kept exceedingly rare in Denmark through active culture surveillance programs, cost significantly more than do MSSA infections.¹² A Danish patient with healthcare-associated *S. aureus* infection can thus be treated with an old fashioned beta-lactam antibiotic with faster response, higher cure rate, and quicker hospital discharge at lower overall cost to society. This would suggest that just letting MRSA spread freely might not be the most cost-effective approach.

We can't resist saying, "Bravo, Rhode Island!" If all healthcare facilities start implementing programs of active surveillance cultures (increasing and/or decreasing the program **as epidemiologically appropriate** to control the continually expanding epidemic of healthcare-related infections), and infection control experts spend their political capital to convince other healthcare workers to have the "courage to change the things which should be changed," healthcare-associated MRSA infection rates (and the resulting emergence of community-acquired MRSA) could begin falling for the first time in decades.

Reference List

- Fishman M, et al. Best hospital practices for MRSA control -- on the cutting edge (Rhode Island Guideline). Infect Control Hosp Epidemiol. 2002; [In press].
- Byers KE, Anglim AM, Anneski CJ, Germanson TP, Gold HS, Durbin LJ et al. A hospital epidemic of vancomycin-resistant *Enterococcus*: risk factors and control. Infect Control Hosp Epidemiol. 2001;22:140-147.
- Troillet N, Carmeli Y, Samore MH, Dakos J, Eichelberger K, DeGirolami PC et al. Carriage of methicillin-resistant *Staphylococcus aureus* at hospital admission. Infect Control Hosp Epidemiol. 1998;19:181-85.
- Jernigan JA, Titus MG, Groschel DHM, Getchell-White SI, Farr BM. Effectiveness of Contact Isolation During a Hospital Outbreak of Methicillin-resistant *Staphylococcus aureus*. Am J Epidemiol. 1996;143:496-504.
- Jernigan JA, Clemence MA, Stott GA, Titus MG, Alexander CH, Palumbo CM et al. Control of methicillin-resistant *Staphylococcus aureus* at a university hospital: one decade later. Infect Control Hosp Epidemiol. 1995;16:686-96.
- Muto CA, Durbin LJ, Alexander CH, Karchmer TB, and Farr BM. Frequency of community acquired MRSA at a university hospital. Program and Abstracts of the 35th Annual Meeting of the Infectious Diseases Society of America, San Francisco, CA, September 13-16, 1997. Abstract no. 347, p. 135.
- 7. Muto CA, Cage EG, Durbin LJ, Simonton BM, and Farr BM. The utility of culturing patients on admission transferred from other health care facilities for methicillin-resistant *Staphylococcus aureus* (MRSA). Program and Abstracts of the Ninth Annual Meeting of

the Society for Healthcare Epidemiology of America, San Francisco, CA, April 18-20, 1999. Abstract no. M33, p. 67.

- Haley RW, Cushion NB, Tenover FC, Bannerman TL, Dryer D, Ross J et al. Eradication of endemic methicillin-resistant *Staphylococcus aureus* infections from a neonatal intensive care unit. J Infect Dis. 1995;171:614-24.
- 9. Thompson RL, Cabezudo I, Wenzel RP. Epidemiology of nosocomial infections caused by methicillin-resistant *Staphylococcus aureus*. Ann Intern Med. 1982;97:309-17.
- Kim WJ, Weinstein RA, Hayden MK. The changing molecular epidemiology and establishment of endemicity of vancomycin resistance in enterococci at one hospital over a 6-year period. J Infect Dis. 1999;179:163-71.
- Bonten MJ, Slaughter S, Ambergen AW, Hayden MK, Van Voorhis J, Nathan C et al. The role of "colonization pressure" in the spread of vancomycin-resistant enterococci: an important infection control variable. Arch Intern Med. 1998;158:1127-32.
- 12. Farr BM, Salgado CD, Karchmer TB, Sherertz RJ. Can antibiotic-resistant nosocomial infections be controlled? The Lancet Infectious Diseases. 2001;1:38-45.
- Chaix C, Durand-Zaleski I, Alberti C, Brun-Buisson C. Control of endemic methicillinresistant *Staphylococcus aureus*: a cost benefit analysis in an intensive care unit. JAMA. 1999;282:1745-51.
- Jans B, Suetens C, Struelens M. Decreasing MRSA rates in Belgian hospitals: Results from the national surveillance network after introduction of national guidelines. Infect Control Hosp Epidemiol. 2000;21:419.

- 15. Harbarth S, Martin Y, Rohner P, Henry N, Auckenthaler R, Pittet D. Effect of delayed infection control measures on a hospital outbreak of methicillin-resistant *Staphylococcus aureus*. J Hosp Infect. 2000;In Publication.
- Law MR, Gill ON. Hospital-acquired infection with methicillin-resistant and methicillinsensitive staphylococci. Epidemiol Infect. 1988;101:623-29.
- Murray-Leisure KA, Geib S, Graceley D, Rubin-Slutsky AB, Saxena N, Muller HA et al. Control of epidemic methicillin-resistant Staphylococcus aureus. Infect Control Hosp Epidemiol. 1990;11:343-50.
- Karanfil LV, Murphy M, Josephson A, Gaynes R, Mandel L, Hill BC et al. A cluster of vancomycin-resistant *Enterococcus faecium* in an intensive care unit. Infect Control Hosp Epidemiol. 1992;13:195-200.
- Boyce J, Opal SM, Chow JW, Zervos MJ, Potter-Bynoe G, Sherman CB et al. Outbreak of multi-drug resistant *Enterococcus faecium* with transferable *vanB* class vancomycin resistance. J Clin Micro. 1994;32:1148-53.
- 20. Livornese LL, Dias S, Samel C, Romanowski B, Taylor s, May P et al. Hospital-acquired infection with vancomycin-resistant *Enterococcus faecium* transmitted by electronic thermometers. Ann Intern Med. 1992;117:112-16.
- Montecalvo MA, Horowitz H, Gedris C, Carbonaro C, Tenover FC, Issah A. Outbreak of vancomycin-, ampicillin-, and aminoglycoside-resistant *Enterococcus faecium* bacteremia in an adult oncology unit. Antimicrob Agents Chemother. 1994;38:1363-67.
- Dembry L, Uzokwe K, Zervos M. Control of endemic glycopeptide-resistant enterococci. Infect Control Hosp Epidemiol. 1996;17:286-92.

- Rupp ME, Marion N, Fey PD, Iwen PC, Bolam DL, Overfelt CM, and Chapman L. Successful control of an outbreak due to vancomycin-resistant enterococci in a neonatal intensive care unit. Program and Abstracts of the Eighth Annual Meeting of the Society for Healthcare Epidemiology of America, Orlando, FL, April 5-7, 1998. Abstract no. 54, p. 34.
- Malik RK, Montecalvo MA, Reale MR, Li K, Maw M, Munoz JL et al. Epidemiology and control of vancomycin-resistant enterococci in a regional neonatal intensive care unit. Pediatric Infect Dis J. 1999;18:352-56.
- 25. Muto CA, Karchmer TB, Cage EG, Durbin LJ, Simonton BM, and Farr BM. The utility of culturing roommates of patients with vancomycin-resistant enterococcus. Program and Abstracts of the Eighth Annual Meeting of the Society for Healthcare Epidemiology of America, Orlando, FL, April 5-7, 1998. Abstract no. 76, p. 38.
- 26. Calfee DP, Giannetta E, Durbin LJ, and Farr BM. Control of vancomycin-resistant Enterococcus colonization among inpatients at a tertiary care facility. Program and Abstracts of the CDC Fourth Decennial International Conference on Nosocomial and Healthcare-associated Infections in Conjunction with the Tenth Annual Meeting of the Society for Healthcare Epidemiology of America, Atlanta, GA, March 5-9, 2000. Abstract no. P-T2-69, p. 217.
- Rubin LG, Tucci V, Cercenado E, Elipoulos G, Isenberg HD. Vancomycin-resistant *Enterococcus faecium* in hospitalized children. Infect Control Hosp Epidemiol. 1992;13:700-705.

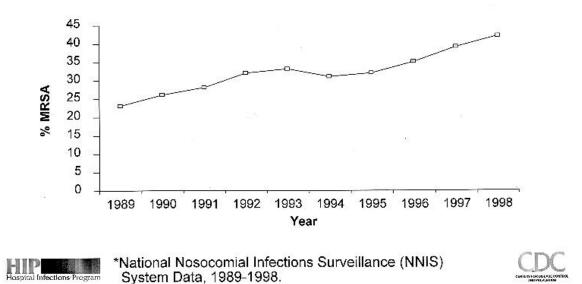
- Jochimsen E, Fish L, Manning K, Young S, Singer D, Baker R et al. Control of vancomycin-resistant enterococci at a community hospital: efficacy of patient and staff cohorting. Infect Control Hosp Epidemiol. 1999;20:106-9.
- Ostrowsky BE, Trick WE, Sohn AH, Quirk SB, Holt S, Carson LA et al. Control of vancomycin-resistant Enterococcus in health care facilities in a region. N Engl J Med. 2001;344:1427-33.
- Muto CA. Vancomycin-resistant enterococci (VRE): the challenge of exposing the iceberg.
 Program and Abstracts of the 39th Annual Meeting of the Infectious Diseases Society of
 America, San Francisco, CA, October 25-28, 2001. Abstract no. 210, p. 75.
- Golan Y, Sullivan B, and Snydman DR. Elimination of vancomycin-resistant *Enterococcus* (VRE) transmission in a neonatal intensive care unit (NICU). Program and Abstracts of the 39th Annual Meeting of the Infectious Diseases Society of America, San Francisco, CA, October 25-28, 2001. Abstract no. 209, p. 75.
- Price CS, Paule S, Noskin GA, and Peterson LR. Active surveillance reduces vancomycin-resistant *Enterococci* (VRE) blood stream isolates. Program and Abstracts of the 39th Annual Meeting of the Infectious Diseases Society of America, San Francisco, CA, October 25-28, 2001. Abstract no. 212, p. 75.
- Garner JS, Simmons BP. CDC guideline for isolation precautions in hospitals. Infection Control. 1983;4:245-325.
- Morris JG, Sha y D, Hebden J, et al. Enterococci resistant to multiple antimicrobial agents including vancomycin: establishment of endemicity in a university medical center. Ann Intern Med. 1995;123:250-259.

- 35. Slaughter S, Hayden MK, Nathan C, Hu TC, Rice T, Van Voorhis J et al. A comparison of the effect of universal use of gloves and gowns with that of glove use alone on acquisition of vancomycin-resistant enterococci in a medical intensive care unit. Ann Intern Med. 1996;125:448-56.
- Quale J, Landman D, Atwood E, Kreiswirth B, Willey BM, DiTore V et al. Experience with a hospital-wide outbreak of vancomycin-resistant enterococci. Am J Infect Control. 1996;24:372-79.
- 37. Struelens MJ, Ronveaux O, Jans B, Mertens R, and the Groupement pour le D'epistage, l'Etude et la Prevention des Infections Hospitalieres. Methicillin-resistant *Staphylococcus aureus* epidemiology and control in Belgian hospitals, 1991 to 1995. Infect Control Hosp Epidemiol. 1996;17:503-8.
- 38. Salgado C, Sherertz R, Karchmer T, Ohl C, Oldfield E, Weber D, and et al. Public health initiative to control MRSA and VRE in Virginia and North Carolina. Program and Abstracts of the Eleventh Annual Meeting of the Society for Healthcare Epidemiology of America, Toronto, Ontario, Canada, April 1-3, 2001. Abstract no. 164, p. 75.
- Garner JS, Hospital Infection Control Practices Advisory Committee. Guidelines for isolation precautions in hospitals. Infect Control Hosp Epidemiol. 1996;17:53-80.
- Holmes OW. Classic pages in obstetrics and gynecology. Oliver Wendell Holmes. The contagiousness of puerperal fever. The New England Quarterly Journal of Medicine and Surgery, vol. 1, pp. 503-530, 1842-1843. Am J Obstet Gynecol. 1974;119:852.
- Farr BM. Caring for Patients with Infectious Diseases: The Ethics and Cost-effectiveness of Preventing Nosocomial Spread of Infection. Surgical Services Management. 1998;4:17-22.

- 42. Chambers HF. The changing epidemiology of Staphylococcus aureus? Emerg Infect Dis. 2001;7:178-82.
- 43. Bager F, ed. DANMAP 98 -- Consumption of antimicrobial agents and occurrence of antimicrobial resistance in bacteria from food animals, food, and humans in Denmark.
 Copenhagen, Denmark: Danish Zoonosis Centre; 1999. Available from http://www.svs.dk/dk/z/Danmap%201998.pd.

Figure 1.

Percentage of Nosocomial Staphylococcus aureus Reported as Resistant to Methicillin, by Year*





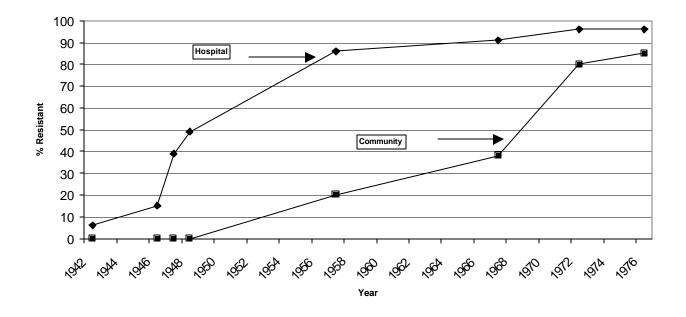


Figure 2 Legend: Estimated prevalence rates for penicillin-resistance among methicillinsusceptible *S. aureus* isolates in hospitals and the community.⁴²



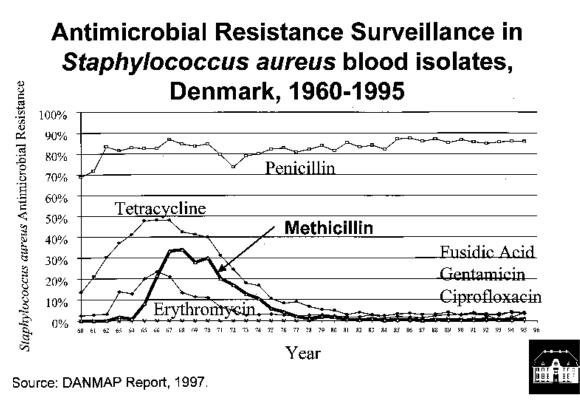


Figure 3 Legend: Proportion of *Staphylococcus aureus* bloodstream infections with isolates resistant to antibiotics in Danish hospitals from 1960-1995.⁴³